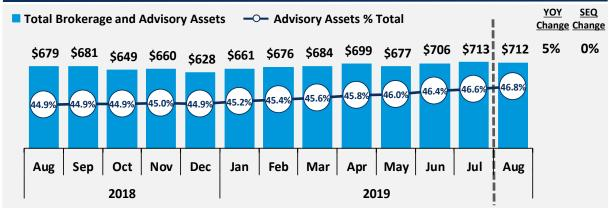
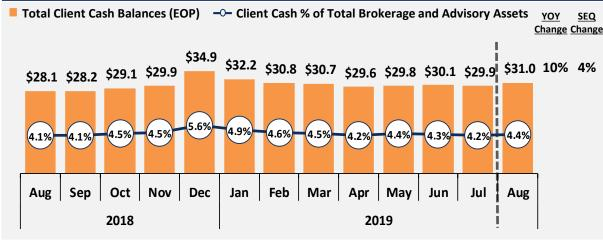
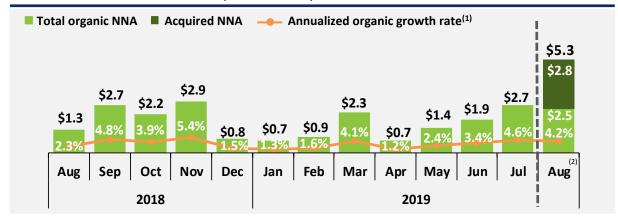
Total Brokerage and Advisory Assets (\$ billions)



Client Cash Balances (\$ billions)



Total Net New Assets (\$ billions)



Net Buy (Sell) Activity (\$ billions)



⁽¹⁾ Calculated as current period total net new assets multiplied by twelve, divided by preceding period total brokerage and advisory assets

⁽²⁾ Total organic NNA for LPL was \$2.5 billion. This included \$0.4 billion of outflows related to a hybrid firm that formed its own broker-dealer and departed. Prior to that outflow, total NNA was \$2.9B, translating to a 4.9% annualized organic growth rate.